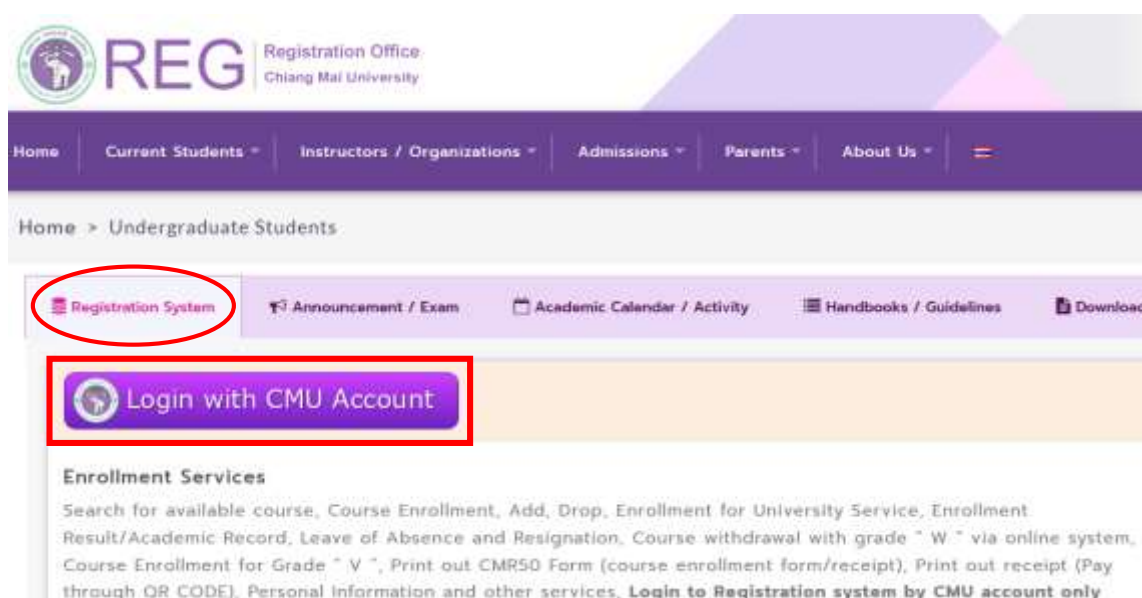


Student's Guideline for Tuition Fee Payment

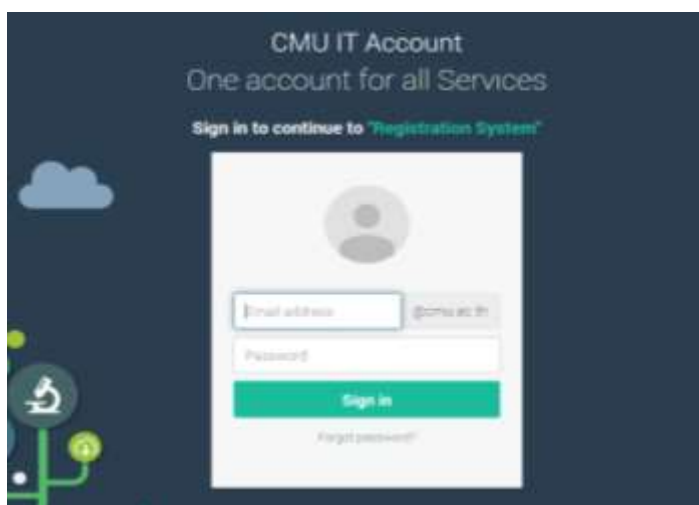
1. The system is at <http://www.reg.cmu.ac.th> Click “Current Students” and choose education level (Undergraduate Students / Graduate Students)



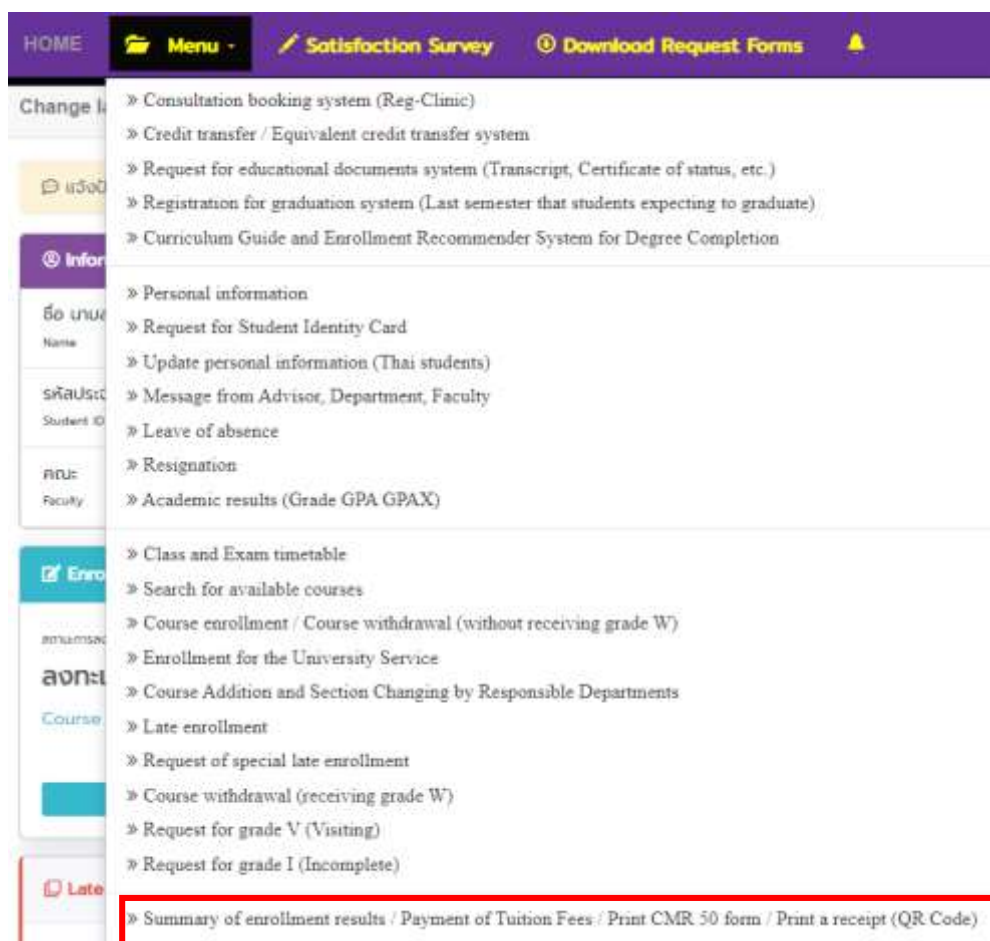
2. Choose “Login with CMU Account” in Registration System



3. Login to registration system by using username and password of **CMU IT ACCOUNT** (@cmu.ac.th)



4. Choose “Menu” and Choose “Summary of enrollment results/Payment of Tuition Fees/Print CMR 50 form/Print a receipt (QR Code)”



5. After logging in completely, Check the correctness shown in the table (courseno, section and date-time of course). Then click “**I hereby certify that the enrollment shown here is correct. (Click to confirm and payment)**”

Summary of enrollment results for the semester 1 / 2022

**** In the process of checking the tuition fee payment. ****
Please check the midterm and final exam schedule again.

Enrollment Table

No.	COURSE NO	TITLE	SECTION		CREDIT		SCHEDULE		TYPE	Grade W / V
			LEC	LAB	LEC	LAB	SAP	TIME		
Total credit: 2.00 4.00										

Notes: Type P = (pre) Advanced enrollment, K = Package enrollment (for undergraduate freshmen), I = Internet enrollment, S = Special enrollment (with department approval), L = Late enrollment

Tuition Fee

Payment from 4 - 8 July 2022 9:00 AM - 10:59 PM

ค่าธรรมเนียมการศึกษา (Education Fee)	ค่าธรรมเนียมการศึกษาส่วนตัว (Individual Fee)	
ค่าธรรมเนียม (Tuition Fee)	ค่าเล่าเรียน/ค่าเทอม (Public Fee)	0
ค่าธรรมเนียมมหาวิทยาลัย (University Fee)	ค่าธรรมเนียมที่พัก (Accommodation Deposit)	0
ค่าธรรมเนียมหอสมุด (Library Fee)	ค่าธรรมเนียมประกัน (Insurance)	0
ค่าธรรมเนียมสุขภาพ (Health Fee)	ค่าเงิน / ค่ามัดจำ (Debt) ()	0
ค่าธรรมเนียมกิจกรรม (Activity Fee)	อื่นๆ (Others Fee)	0
ค่าธรรมเนียมพิเศษ (Speci Fee)	ค่าธรรมเนียมพิเศษจากต่างชาติ (Foreign Fee)	0
ค่าธรรมเนียมหอพักพิเศษ/ค่าธรรมเนียมพิเศษ (Special Fee)	ค่าธรรมเนียมที่พัก (Accommodation Fee)	0
ค่าธรรมเนียมคอมพิวเตอร์/ค่าธรรมเนียม (IT Fee)		0
ค่าธรรมเนียมการลงทะเบียนรวม (Package Fee)		15,000
ค่าธรรมเนียมการลงทะเบียน (Enrollment fee)		0
รวมค่าธรรมเนียมการลงทะเบียนทั้งหมด (Total Fee) 15,000.00 บาท		

*Students can print out CMR50 form during 4 Jul. 2022 - 09:00:00 to 8 Jul. 2022 - 22:59:59

I hereby certify that the enrollment shown here is correct. (Click to confirm and payment)

6. After confirmation of registration completely, payment can be made via 5 methods.
(select one of those methods)

Students can print out CMR50 form during 27 Nov. 2023 , 09:00:00 to 1 Dec. 2023 , 23:00:00

Payment can be made via 5 methods.

1. QR Code Payment, Students who pay via QR Code can print out the CMR 50 and use it as a complete receipt for reimbursement. [Click here.](#)
2. Bill Payment, Students who pay by bill payment can use the CMR 50 with bank official's signature as a complete receipt for reimbursement.
[Download Form \(CMR 50\) in Thai](#) [Printing Enrolment \(CMR 50\) English Language](#) **27 November - 1 December 2023, 9:00 AM - 11:00 PM**
3. Credit Cards Payment, [Click here.](#)
4. Pay with E-Wallet (Aispay Pay) [Click here.](#)
5. Pay with E-Wallet (WeChat Pay) [Click here.](#)

[Link \(URL\)](#) for download the tuition fee regulation document of finance division for reimbursement

6.1 Pay by QR CODE Payment

Click “Click here” (QR Code Payment is convenient, fast and no additional cost.)

The last day of fee payment until 10:59:59 p.m.

Students can print out CMR50 form during 27 Nov. 2023 , 09:00:00 to 1 Dec. 2023 , 23:00:00

☛ Payment can be made via 5 methods.

1. QR Code Payment, Students who pay via QR Code can print out the CMR 50 and use it as a complete receipt for reimbursement. [Click here.](#)
2. Bill Payment, Students who pay by bill payment can use the CMR 50 with bank official's signature as a complete receipt for reimbursement.
[ดาวน์โหลดใบแจ้งหนี้ค่าธรรมเนียม 50 บาท \(Thai\)](#) [Printing Enrollment \(CMR 50\) English Language](#) 27 November - 1 December 2023, 9:00 AM - 11:00 PM
3. Credit Cards Payment, [Click here.](#)
4. Pay with E-Wallet (Aipay Pay) [Click here.](#)
5. Pay with E-Wallet (WeChat Pay) [Click here.](#)

🔗 [Link \(URL\) for download the tuition fee regulation document of finance division for reimbursement](#)

Then the QR CODE will be shown and students can scan QR CODE to pay the tuition fee.


 Pay/Print out the tuition fee receipt
 First Semester 2022
 Student ID: 810210222 Mr.PATJAKE CHANTARASENAWONG

[RDP CMU](#) [Receipt for bill code method](#) [Receipt for credit card method](#) [Receipt for the reimbursement](#)

Make the tuition fee payment via QR Code, Credit cards during
4 Jul. 2022 , 09:00:00 - 8 Jul. 2022 , 22:59:59

Method 2

Print out the CMR 50 (Tuition Bill Payment) to pay at the bank counter

☛ Enrollment

- ☛ Semester 10019
- ☛ Semester 10020
- ☛ Semester 10021
- ☛ Semester 10022
- ☛ Semester 20019
- ☛ Semester 20020
- ☛ Semester 20021

☛ Enrollment for Service

Method 1

Online payment via QR code

First Semester 2022

The total amount of tuition fee payment is : 15,000 Baht



In case of unable to print the receipt when the payment is already successful, please contact : 053-948924-28

Method 3

Credit Card Payment

First Semester 2022

[Print here](#)

NOTE: Receipt shows only the total amount of the tuition fee which will include credit card service fee

Note: QR CODE does not appear due to

- Not during the period of payment of the tuition fees.
- Student hasn't clicked to confirm the course enrollment.
- The tuition fee has been paid.
- Students who register late enrollment have to pay through the late enrollment menu.
- In other cases, please contact Undergraduate Records Section: 053-948923-28 or

Graduate Records Section: 053-948929-32

6.2 Pay by Bill Payment

Click **“Printing Enrollment (CMR 50)”**. Print out and bring CMR 50 to make payment at the bank. (Service fees may apply.) According to the times that the bank is open for service each day.

Students can print out CMR50 form during 27 Nov. 2023 , 09:00:00 to 1 Dec. 2023 , 23:00:00

Payment can be made via 5 methods.

1. QR Code Payment, Students who pay via QR Code can print out the CMR 50 and use it as a complete receipt for reimbursement. [Click here](#)
2. Bill Payment, Students who pay by bill payment can use the CMR 50 with bank official's signature as a complete receipt for reimbursement.

[Print Thai University of Science CMR 50 form \(Thai\)](#)
[Printing Enrollment \(CMR 50\) English Language](#)

27 November - 1 December 2023, 9:00 AM - 11:00 PM
3. Credit Cards Payment, [Click here](#)
4. Pay with E-Wallet (Alipay Pay) [Click here](#)
5. Pay with E-Wallet (WeChat Pay) [Click here](#)

[Link \(URL\) for download the tuition fee regulation document of finance division for reimbursement](#)

6.3 Pay by Credit Cards (Extra fees may apply) Click **“Click here”**

Note:

- At the Finance Division CMU (0.9% fee) The last day of fee payment until 4.30 p.m.
- Online credit card payment (2.1% fee) The last day of fee payment until 11.00 p.m.

Students can print out CMR50 form during 27 Nov. 2023 , 09:00:00 to 1 Dec. 2023 , 23:00:00

Payment can be made via 5 methods.

1. QR Code Payment, Students who pay via QR Code can print out the CMR 50 and use it as a complete receipt for reimbursement. [Click here](#)
2. Bill Payment, Students who pay by bill payment can use the CMR 50 with bank official's signature as a complete receipt for reimbursement.

[Print Thai University of Science CMR 50 form \(Thai\)](#)
[Printing Enrollment \(CMR 50\) English Language](#)

27 November - 1 December 2023, 9:00 AM - 11:00 PM
3. Credit Cards Payment, [Click here](#)
4. Pay with E-Wallet (Alipay Pay) [Click here](#)
5. Pay with E-Wallet (WeChat Pay) [Click here](#)

[Link \(URL\) for download the tuition fee regulation document of finance division for reimbursement](#)

Then the system will appear the detail of tuition fees. Check all the details and click “Credit Cards (Confirm Payment)”.

ชำระเงินด้วยบัตรเครดิต (Credit Cards Payment)

» รายการชำระเงิน ค่าธรรมเนียมการศึกษา ภาคการศึกษาที่ 1/2565
Tuition fee for the semester 1/2022

รหัสประจำตัว (Student ID)	610210222
ชื่อ-สกุล (Name-Familyname)	ปวีตรา บุญธรรม
ค่าธรรมเนียมการศึกษา (Tuition fee)	15,000.00 บาท
ค่าธรรมเนียมในการใช้บัตรเครดิต ภาษีมูลค่าเพิ่มและค่าใช้จ่าอื่น ๆ 2.30 % (Credit Card service fee and Tax of 2.30 %)	345.00 บาท (Baht)
รวมจำนวนเงินที่ต้องชำระทั้งหมด (Total)	15,345.00 บาท (Baht)

**หมายเหตุ: ใบเสร็จรับเงินแสดงจำนวนเงินค่าธรรมเนียมรวมเท่านั้น และไม่มีรวมค่าธรรมเนียมในการใช้บัตรเครดิต ภาษีมูลค่าเพิ่มและค่าใช้จ่าอื่น ๆ 2.30 %
** Receipt shows only the total amount of the tuition fee which not include Credit Card service fee, Tax of 2.30 % and others expenses.

[ยืนยันการชำระเงินด้วย Credit Cards \(Confirm Payment\)](#)

6.4 Pay with E-Wallet (Alipay Pay) Click “Click here”

Note: The last day of fee payment until 11.00 p.m. (1.7% fee)

Students can print out CMR50 form during 27 Nov. 2023 , 09:00:00 to 1 Dec. 2023 , 23:00:00

Payment can be made via 5 methods.

1. QR Code Payment, Students who pay via QR Code can print out the CMR 50 and use it as a complete receipt for reimbursement. [Click here](#)
2. Bill Payment, Students who pay by bill payment can use the CMR 50 with bank official's signature as a complete receipt for reimbursement.
[พิมพ์ใบแจ้งผลการชำระเงิน CMR 50 ภาษาไทย](#) [Printing Enrollment \(CMR 50\) English Language](#) 27 November - 1 December 2023, 9:00 AM - 11:00 PM
3. Credit Cards Payment, [Click here](#)
4. Pay with E-Wallet (Alipay Pay) [Click here](#)
5. Pay with E-Wallet (WeChat Pay) [Click here](#)

[Link \(URL\) for download the tuition fee regulation document of finance division for reimbursement](#)

6.5 Pay with E-Wallet (WeChat Pay) Click “Click here”

Note: The last day of fee payment until 11.00 p.m. (1.7% fee)

Students can print out CMR50 form during 27 Nov. 2023 , 09:00:00 to 1 Dec. 2023 , 23:00:00

Payment can be made via 5 methods.

1. QR Code Payment, Students who pay via QR Code can print out the CMR 50 and use it as a complete receipt for reimbursement. [Click here](#)
2. Bill Payment, Students who pay by bill payment can use the CMR 50 with bank official's signature as a complete receipt for reimbursement.
[ดาวน์โหลดใบแจ้งหนี้ค่าธรรมเนียม 50 บาท](#) [Printing Enrollment \(CMR 50\) English Language](#) 27 November - 1 December 2023, 9:00 AM - 11:00 PM
3. Credit Cards Payment, [Click here](#)
4. Pay with E-Wallet (Aipay Pay) [Click here](#)
5. Pay with E-Wallet (WeChat Pay) [Click here](#)

[Link \(URL\) for download the tuition fee regulation document of finance division for reimbursement](#)

7. Method for receiving a receipt

7.1 If paying by QR CODE Payment

- Select on “Print a receipt (Pay by QR CODE)”

The screenshot shows the 'Course Enrollment Summary' page. On the left sidebar, under 'Enrollment for Service', the button 'Print a receipt (Pay by QR CODE)' is highlighted with a red rectangle. The main content area displays a summary of enrollment results and an enrollment table.

No.	COURSE	TITLE	SECTION		CREDIT		SCHEDULE		TYPE	Status W / V
			LRC	LAR	LRC	LAR	DAY	TIME		
[Table content is blurred]										
Total credit					5.00	5.00				

Notice: Type F = (pre) Advanced enrollment, K = Package enrollment (for undergraduate freshmen), J = internal enrollment, S = Special enrollment (with department approval), L = Late enrollment

7.2 If paying by Bill Payment

- Students who pay by bill payment can use the CMR 50 with bank official's signature as a complete receipt for reimbursement.
- In case of lost the receipt (CMR 50 with bank official's signature), please contact Finance Division Chiang Mai University (053-943130) to request a copy of the receipt.

7.3 If paying by Credit Cards or Alipay/WeChat Pay

- Select on “Print a receipt (Pay by Credit Cards)”

Course Enrollment Results/
Tuition Receipt (2389 388)

① Course Enrollment

Tuition Receipt (2389 388)

Semester 1 (2023)

Semester 2 (2023)

Semester 3 (2023)

Semester 4 (2023)

Tuition Receipt Schedule for the 1st semester of the 2023 Academic Year (2023 388)

② Enrollment for Service

Attachment for fee reimbursement

Click (PDF) to download the tuition fee payment document of financial receipt for reimbursement

Print a receipt (Pay by QR CODE)

Print a receipt (Pay by QR CODE)

Print a receipt (Pay by QR CODE)

Print a receipt (Pay by QR CODE)

Print a receipt (Pay by QR CODE)

Print a receipt (Pay by Credit Cards)

Summary of enrollment results for the semester

Please check the midterm and final exam schedule again.

Enrollment Table

Download, mark up and save schedule for student

No.	COURSENO	TITLE	SECTION		CREDIT		SCHEDULE		TYPE	Grade W / Y
			L&C	L&B	L&C	L&B	DAY	TIME		
Total credit										

Notice: Type P = (ph) Advanced enrollment, R = Package enrollment (for undergraduate freshmen), I = internal enrollment, S = Special enrollment (with department approval), L = Late enrollment

!!! Students who have **not paid** their tuition fees within the period specified in the academic calendar will be **canceled the result of course enrollment**.

Student have to request the late enrollment (with a special case) and pay tuition fees with fine for late according to the university announcement !!!